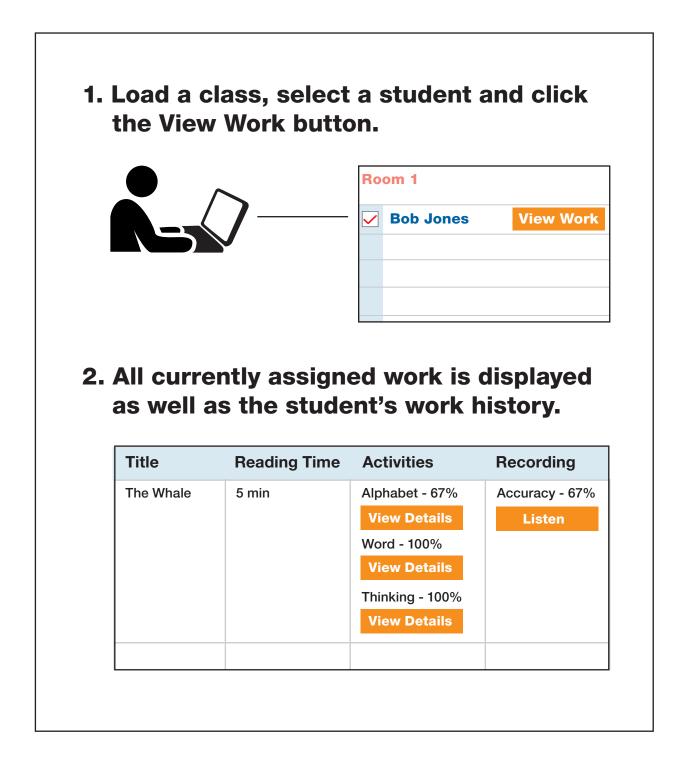
SUNSHINE PRIMARY CLUB

School Administrator Subscription

Quick Start Guide 4 View Student Work



Read the following steps to learn more...

Accessing Student Results

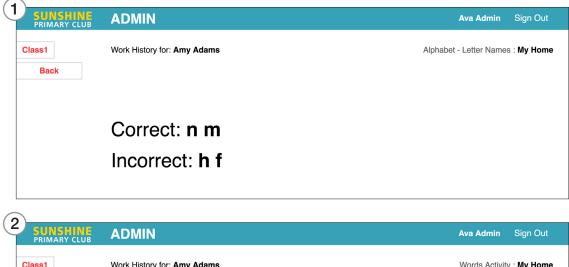
- 1. Log in and load the class.
- 2. Tick the box beside the student and click the **View Work** button.
- 3. All currently assigned work will be displayed along with the date they were assigned.
- 4. Completed activities have **View Details** buttons that are a darker colour and display **percentage**. The buttons are clickable to view the results in more detail.

	AIMART CLUB			20		Ava Admin Sign Out					
	ubscription Type: 20	Add Class	Edit Class	Delete Classes	Transfer Class	Thu 28/03/2019 ANNUAL ROLLOVER Download School.csv Upload School.csv	1				
	Class Name		Tea		Load Cla						
~	Class1		Ast	trid Adams							
P	UNSHINE RIMARY CLUB	ADMIN			Ava Admin	Sign Out					
С	lasses 🔻 A	dmin Home				Thu 28/03/2019					
Clas	s1 🔐 A	dd Group	🔔 Add Stude	nt	▼ Select a Group	▼ Add Student/s	to Group				
	Name		Read	ding Group	Level						
Amy Adams											
Bobby Bland View Work											
	Chi SUNS		DMIN		۵	a Admin Sign Out					
	PRIMAR Der						Thu 28/03/2019				
	Eve										
	Class1 Fio		/ork History for: A	-		Current Reading Level: View Work History by Level					
	Gre	3			Activities	Recording					
	Her My Home		03/2019	Read - 36 sec	Alphabet : 50%	Error-					
	Level 4			(4	View Details	Accuracy- %	⊲)) Listen				
	Joh				Word : 100% View Details	Comments:					
	Kat				Thinking : 50%						
	Lor				View Details						
As	Sneezes	hy Witchy 27/0	03/2019	Read - not timed	Alphabet : 100% View Details	Error- Accuracy- %	⊲))) Listen				
	Level 4				Word : 25%	Comments:					
					View Details Thinking : 100%						
					View Details						
	A Hug Is Level 4	Warm 27/0	03/2019	Unread	Writing the Alphabet	Error-					
	Level 4				View Details Word : %	Accuracy- % Comments:	⊲))) Listen				
					View Details						
					Thinking : % View Details						
	Print Stu	udent Work					Print All Work History				

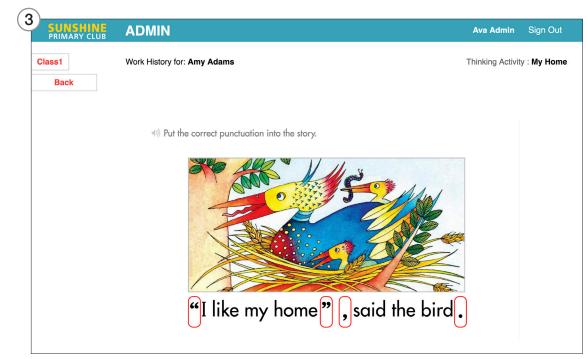
Student Results in More Detail

Correct and incorrect answers are displayed for:

- 1. Alphabet
- 2. Word
- 3. Thinking







Student Results in More Detail

Recording Activity

- 1. Listen to the saved recordings.
- 2. Write any comments.
- 3. Insert the total number of errors.
- 4. You have the option to print a **Reading Record Sheet**.
- 5. Click Save.
- 6. Results for the recording activity are saved into the Work History.
- **Note:** A notification is sent to the student, and the score and comments can be accessed by the student from the Student Library.

SUNSHINE A	DMIN				Ava Admin	Sign Out		
					Th	u 03/28/2019		
Class1 Back					Comments (shared with student)			
Reading Record for: Amy Adams	1 My Ho 2 "I like	ome my home," said the sp	pider.		2 Hi Ava! That was reading.	s great		
Title: My Home	3 "I like	my home," said the bi						
Date: 28/03/2019	4 "I like	my home," said the ra	ıbbit.					
Total words: 48	5 "I like	my home," said the do	og.					
Accuracy: 91.67 %		my home," said the m						
	ave	7 "I like my home," said the spacegirl. 8 "My home can fly."						
SUNSHIN					Av	a Admin	Sign Ou	
PRIMARY CL	OB					Thu	28/03/20	
Class1	Work History for Currently Assig	-	•			Current Reading L View Work History by Level		
Title	Date Assigned	Reading Time	Activities	R	ecording			
My Home Level 4	27/03/2019	Read - 36 sec	Alphabet : 50% View Details Word : 100% View Details Thinking : 50% View Details	A	rror- 4 ccuracy- 91.67% omments: i Ava! That was great read		€)) Listen	
When Itchy Wit Sneezes Level 4	tchy 27/03/2019	Read - not timed	Alphabet : 100% View Details Word : 25% View Details	A	rror- ccuracy- % omments:		€)) Listen	

Student Results – Keeping a Running Record

- 1. Click **Print Student Work** to get a print overview of the currently assigned work.
- 2. Click Print All Work History to get a print overview of all assigned work.

